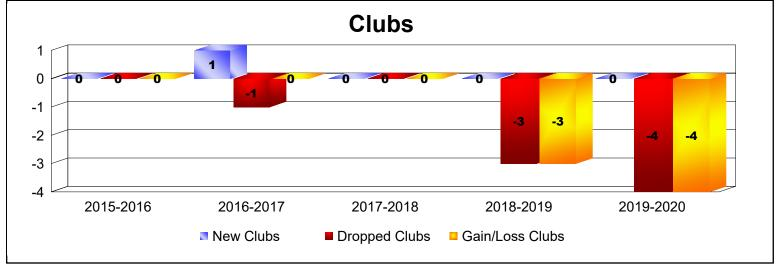
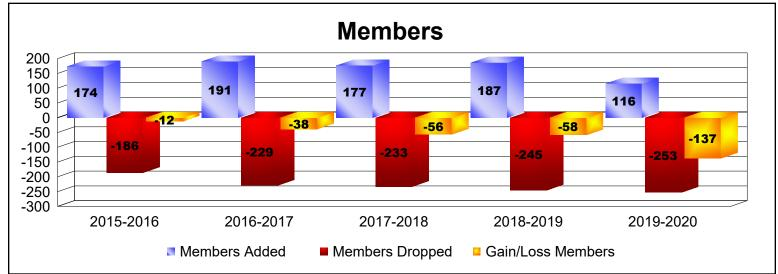
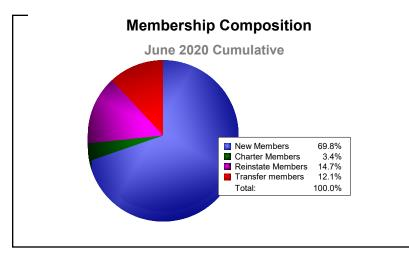
District 16 L

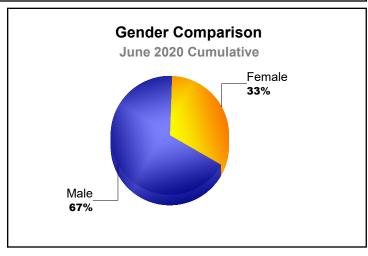
As of June 2020 Cumulative

Year	New Clubs	Dropped Clubs	Gain/ Loss Clubs	New Members	Charter Members	Reinstate Members	Transfer Members	Total Member Added	Total Members Dropped	Gain/ Loss Members
2015-2016	0	0	0	151	1	11	11	174	-186	-12
2016-2017	1	-1	0	153	21	8	9	191	-229	-38
2017-2018	0	0	0	159	1	16	1	177	-233	-56
2018-2019	0	-3	-3	142	6	19	20	187	-245	-58
2019-2020	0	-4	-4	81	4	17	14	116	-253	-137
Average	0	-2	-1	137	7	14	11	169	-229	-60









MBR0065 Page 1 of 1 7/7/2020 3:43:18AM